

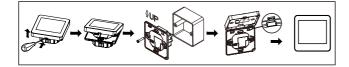
#### TR9 LCD Smart Thermostat

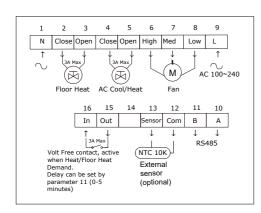
- RS485 to ClimateSync.
- Wi-Fi enabled compatible with Smart Life App.
- Supply Voltage AC 100~240V 50/60Hz.
- Temp. setting range 5~95°C (41~199°F).
- Operating Temperature -5~50°C (23~122°F).
- Power Consumption 3W Max.
- Rating: IP20
- Shell Material: Non Flammable PC.

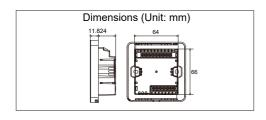
### **HVAC Modes:**

- 1. AC Cooling
- AC Fan
- AC Heating
- 4. Floor Heating
- 5. AC Heat & Floor Heating combined

# Mounting Steps:







## **Operation Manual:**

Power on/off : Short Press on "①" to power the thermostat on/off HVAC mode: Short Press "M" to switch between HVAC Modes

Fan speed setting: Short Press on "a" to adjust the fan speed.

Temperature setting: Short Press " or " or " to adjust the set temperature.

Child-lock: Press " A" + " V" for 3 seconds to activate child-lock.

Set the Day & Time: While controller in ON mode, Press " ar for 3 seconds."

Repeat press " for 3 sec.

Press "a" to change between Hours, Minutes and Day.

Press "A" or "V" to change the value.

(Note: when connected to Wi-Fi, the day & time are Synced automatically).

# WiFi Setup:

- while controller in OFF mode, press and Hold " for 3 seconds. the device will enter Wi-Fi inclusion mode.
- 2. Download the Smart Life App and register/login.
- 3. Ensure your phone is Bluetooth Enabled and connected to the local Wi-Fi.
- 4. on the Smart Life App, Tap "+" and "ADD DEVICE".
- 5. on the next page, you will see the discovered devices. tap "ADD" near the device you wish to include.
- 6. Enter the Wi-Fi password and tap "NEXT".
- 7. Your device will now complete the inclusion process.



Smart Life App

# Advanced Setup:

while controller in OFF mode, press and Hold " M " for 3 seconds.

Parameter	Description	Available Range	Default
00	Unit Modbus Address	0x00~0xFA	00
01	Temp Calibration	-9.9~9.9°C (-9~9°F).	-3°C
02	ON/OFF Hysteresis	0.5~10°C (1~10°F).	± 1°C
03	Max Set point	5~95°C (41~199°F).	50°C
04	Min Set Point	5~47°C (41~117°F).	5°C
06	Temperature Scale	°C / °F	°C
07	Temp sensor	IN: Built-In sensor OUT: External Sensor ALL: IN + Floor Limit	IN
08	Floor Temp Limit	20~90°C / 68~199°F	35°C
11	Volt-Free Contact Delay	0~5 Minutes	0
13	Auto Restart (after power failure)	00: Power Off 01: Power On 02: Auto Restart	02
17	AC Modes	Must be set to 00 for ClimateSync Modbus	00
19	Factory Reset	Press "A" for 3 seconds	0